PAMEX

Door Hardware + Bath Accessories

Catalog





1~24 Locks and Door Hardware

- 1 Hinges
- 2 Mortise Locks
- 3 ~ 5 Commercial Locksets
- 6 ~ 7 Interconnected Locksets
- 8 ~ 9 Handlesets
 - 10 Contemporary Series
 - 11 Leversets
 - 12 Knobsets & Deadbolts
 - 13 Electronic Keypad Locks
 - 14 Door Closers
 - 15 Exit Devices
 - 16 Electric Hardware
 - 17 Thresholds & Weatherstrips
- 18 ~ 19 Commercial Door Hardware
- 20 ~ 23 Residential Door Hardware
 - 24 Barn Door Hardware

25 ~ 36 Bathroom Accessories

- 25 Solano Collection
- 26 Vina Collection
- 27 Charleston Collection
- 28 Ventura Collection
- 29 Carmel Collection
- 30 Seal Beach Collection
- 31 Estes Collection
- 32 Campbell Collection
- 33 Corona Collection
- 34 Edison Collection
- 35 ~ 36 Hospitality Accessories

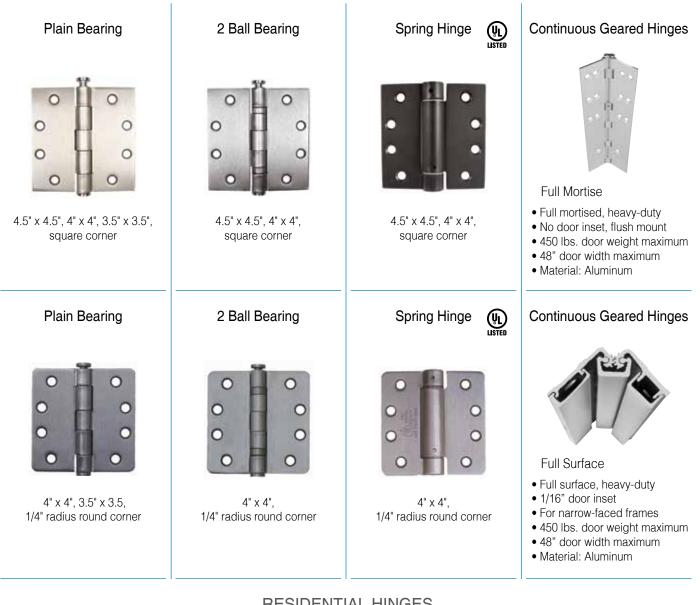
37 ~ 41 Other Information

- 37 ~ 39 Finish Charts
 - 40 Architectural Hardware Consulting Services
 - 41 About Pamex

HINGES



COMMERCIAL HINGES



RESIDENTIAL HINGES

Plain Bearing



1/4" , 5/8" 3.5" x 3.5" radius round corner

Plain Bearing



1/4", 5/8" 4" x 4" radius round corner

2 Ball Bearing



1/4" , 5/8" 4" x 4" radius round corner

Spring Hinge





1/4" , 5/8" 4" x 4" radius round corner

Commercial Hardware

MORTISE LOCKS



MS SERIES

ANSI A156.13, Grade 1 Heavy-Duty Mortise Locks Features:

- Fully reversible design
- No exposed mounting screws on outside and inside trims
- Can retrofit American Schlage L9000 Series mortise lock bodies
- Outside lever is clutch freewheeling design





Escutcheon Plate Lever Trim



EYT Lever



EYM Lever



EYH Lever



PAMEX

EYR Lever

www.pamexinc.com

GRADE 1 CYLINDRICAL LOCKS & DEADBOLTS





- ANSI A156.2, Grade 1
- Heavy-duty cylindrical leverset
- Meets ADA requirements
- Push button locking
- I/C core lock available
- UL 3-hour fire-rated
- Clutch mechanism
- Electrification available





Pendleton

- ANSI A156.2, Grade 1
- Heavy-duty cylindrical leverset
- Meets ADA requirements
- Push button locking
- I/C core lock available
- UL 3-hour fire-rated
- Clutch mechanism
- Electrification available



Annapolis

- ANSI A156.2, Grade 1
- Heavy-duty cylindrical leverset
- Meets ADA requirements
- Push button locking
- I/C core lock available
- UL 3-hour fire-rated
- Clutch mechanism
- Electrification available



Alameda

- ANSI A156.2, Grade 1
- Heavy-duty cylindrical leverset
- Meets ADA requirements
- Push button locking
- I/C core lock available
- UL 3-hour fire-rated
- · Clutch mechanism
- Electrification available



FDP Deadbolt

- ANSI A156.36, Grade 1
- Heavy-duty deadbolt
 - Meets ADA requirements
 - I/C core lock available
 - UL 3-hour fire-rated



GRADE 2 CYLINDRICAL LOCKS





Hilo

- ANSI A156.2, Grade 2
- Heavy-duty cylindrical leverset
- Meets ADA requirements
- Push button locking
- I/C core lock available
- UL 3-hour fire-rated





Davidson



Princeton

- ANSI A156.2, Grade 2
- Heavy-duty cylindrical leverset
- Meets ADA requirements
- Push button locking
- I/C core lock available
- UL 3-hour fire-rated





• ANSI A156.2, Grade 2

• Push button locking

• UL 3-hour fire-rated

• I/C core lock available

• Meets ADA requirements

• Heavy-duty cylindrical leverset

Avalon

- ANSI A156.2, Grade 2
- Heavy-duty cylindrical leverset
- Meets ADA requirements
- Push button locking
- I/C core lock available
- UL 3-hour fire-rated



www.pamexinc.com

GRADE 2 TUBULAR LOCKS & DEADBOLTS PAMEX



INTERCONNECTED LOCKSETS



- ANSI A156.12, Grade 2
- Tubular structure
- Meets ADA requirements
- I/C core deadbolt available
- Removable cylinder deadbolt available
- 3-hour fire-rated adjustable latch standard
- 4" & 5-1/2" center-to-center available



www.pamexinc.com

INTERCONNECTED LOCKSETS









Introducing Pamex's sleek and stylish handleset collection! Elevate the look and security of your front door with our high-quality handlesets that seamlessly blend form and function. Choose from a variety of finishes and designs to complement your home's unique style.

Our handlesets are crafted with the finest materials and built to last, providing superior durability and performance. Upgrade your entryway with our handlesets and experience the perfect combination of beauty and security.

Troy

8

Residential Locks

HANDLESETS





Residential Locks CONTEMPORARY SERIES






Experience the ultimate in modern security with our contemporary lockset collection! Designed with clean lines and minimalist aesthetics, our locksets are the perfect addition to any modern home. Choose from a variety of finishes and styles to perfectly match your home's decor. Our locksets are not only stylish but also easy to install and use, making them the perfect choice for the modern homeowner.











12









Secure and Convenient

A smart lock designed with the homeowner in mind.

- Locks with a single tap
- Easy to install
- Assign unique access codes
- Control access times and code expiration
- Track access history
- Excellent for rentals
- Hidden mechanical key access



Home Link

ELECTRONIC KEYPAD LOCKS



- Easy installation, no wiring needed
- Reversible structure
- Easy programming
- Up to 100 user codes
- Customizable auto-relock time
- Illuminated keypad
- Back-up key cylinder override



FKD Deadbolt

- Fits standard 2-1/8" door prep
- Easy installation, no wiring needed
- Automatic bolt direction determination
- Easy programing
- Up to 10 user codes
- Optional auto-locking function
- Illuminated keypad
- Back-up key cylinder override



DOOR CLOSERS





GC4400 Series

- Full feature, heavy-duty cast-iron door closer
- Adjustable spring sizes 1 through 6
- ANSI A156.4, Grade 1, UL listed
- Tri-packed for regular, parallel, or top jamb installation
- Dual valve adjustable closing and latch speed
- Back-check function standard
- Barrier-free meets ADA compliance
- Full plastic cover standard
- Optional delayed action







- Slim-line design door closer
- Adjustable spring sizes 1 through 6
- ANSI A156.4, Grade 1, UL listed
- Tri-packed for regular, parallel, or top jamb installation
- Dual valve adjustable closing and latch speed
- Back-check function standard
- Barrier-free meets ADA compliance
- Full plastic cover standard
- Optional delayed action



GC5900 Series

- Full feature door closer
- Adjustable spring sizes 1 through 6
- ANSI A156.4, Grade 1, UL listed
- Tri-packed for regular, parallel, or top jamb installation
- Dual valve adjustable closing and latch speed
- Back-check function standard
- Barrier-free meets ADA compliance
- Full plastic cover standard
- Optional delayed action





GC8700 Series

- Multi-size and power adjustable door closer sizes 1 through 6, 1 through 4 and 3 through 6
- ANSI A156.4, Grade 1, UL listed
- Tri-packed for regular, parallel, or top jamb installation
- Dual valve adjustable closing and latch speed
- Back-check function standard
- Barrier-free meets ADA compliance
- Full plastic cover standard



GC800 Series

- Standard sized door closer, size 2, 3 and 4.
- ANSI A156.4, Grade 2, UL listed
- Tri-packed for regular, parallel, or top jamb installation
- Dual valve adjustable closing and latch speed
- (Not BHMA Certified)



EXIT DEVICES






Door Hardware ELECTRIC HARDWARE









Door Hardware COM

COMMERCIAL DOOR HARDWARE










Door Hardware RESIDENTIAL DOOR HARDWARE










Door Hardware RESIDENTIAL DOOR HARDWARE




Door Hardware BARN DOOR HARDWARE





Pamex 1000 Series Classic Style Barn Door Hardware fits perfectly with industrial style homes. The best way to separate rooms without taking up too much space.



www.pamexinc.com

Bathroom Accessories

SOLANO COLLECTION





Elevate the look and functionality of your bathroom with our exquisite accessories that seamlessly blend modern design and top-of-the-line performance.

Towel Bar Set



Single Robe Hook



European-style Paper Holder



Pivot Paper Holder



Towel Ring



Double Towel Bar Set



Paper Holder



Straight Post Paper Holder



Circle Towel Ring

Bathroom Accessories

VINA COLLECTION





Add a touch of elegance to your bathroom with our beautifully crafted accessories. Our Vina collection features a wide range of high-quality accessories, from towel bars to robe hooks, all designed with both form and function in mind.



Towel Bar Set



Single Robe Hook



European-style Paper Holder



Pivot Paper Holder



Towel Ring



Double Towel Bar Set



Paper Holder




Straight Post Paper Holder



Circle Towel Ring

Bathroom Accessories CHARLESTON COLLECTION






The sleek design and round base of the Charleston Collection brings an air of sophistication to any home.




Towel Bar Set



Bathroom Accessories VENTURA COLLECTION






The double waterfall sculptured edge gives the Ventura Collection a transitional styling advantage. Functional craftsmanship and lines are reflected in this fine collection.



Towel Bar Set



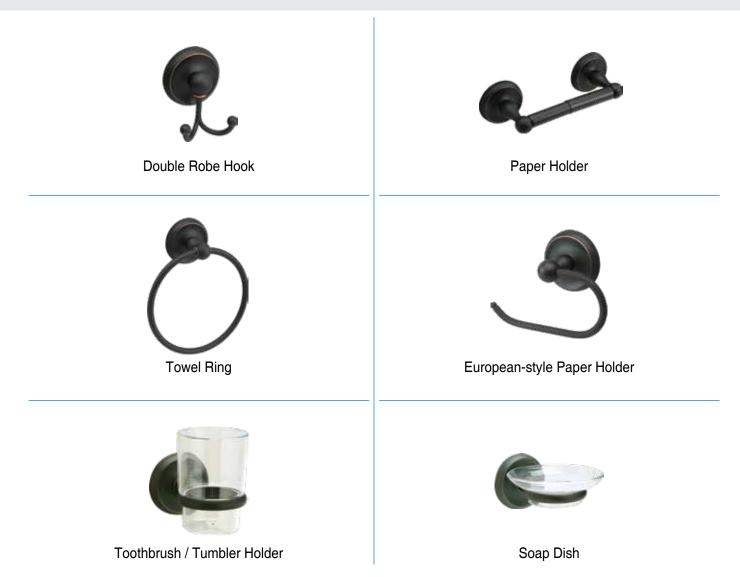
Toothbrush / Tumbler Holder





Traditional and contemporary décor schemes can be easily achieved by the Carmel Collection's simple and practical appearance.





Bathroom Accessories SEAL BEACH COLLECTION

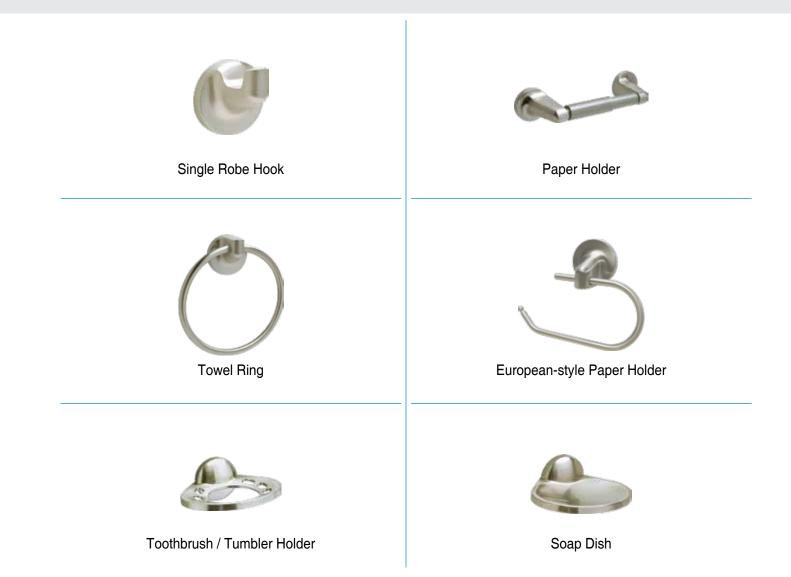




The smooth post and circular base of the Seal Beach Collection offers a perfect balance of beauty and practicality.



Towel Bar Set



Bathroom Accessories ESTES COLLECTION





The Estes Collection's timeless and classic design adds a soft yet sophisticated look to your bathroom while enhancing any decor.





Double Robe Hook



Paper Holder



Towel Ring



European-style Paper Holder

Bathroom Accessories CAMPBELL COLLECTION






Simple styling and quality expresses the look of Campbell. Its square base design and attention to detail complements any styling scheme.







Bathroom Accessories

CORONA COLLECTION






Slightly radiused corners make Corona a collection that radiates warmth and beauty.



Towel Bar Set





EDISON COLLECTION






Easy installation with exposed screws makes Edison the best solution for economical projects.





Double Robe Hook



HOSPITALITY ACCESSORIES





Bathroom Accessories

HOSPITALITY ACCESSORIES





Towel Shelf with Bar



Recessed Tissue Dispenser



Retractable Clothes Line



Recessed Extra Paper Holder



Twin Recessed Paper Holder



Surface Mount Twin Paper Holder



Deep Recessed Paper Holder



Shallow Recessed Paper Holder



Deep Recessed Soap Holder & Grab



Shallow Recessed Soap Holder & Grab

Finish Chart







US10B / 613 Oil Rubbed Bronze



Polished Chrome



Satin Stainless Steel



US3 / 605 **Polished Brass**



US5 / 609 Antique Brass



US19/622 Matte Black



US15A / 620 Antique Nickel



US11P Venetian Bronze



Satin Nickel



US26D / 626 Satin Chrome

US CODE	3	5	10B	11P	15	15A	19	26	26D	32D	L03
внма	605	609	613		619	620	622	625	626	630	505
HANDLESETS											
Alhambra				•	•						•
Catalina	•		•		•	•					
Granada				•	•						•
Lexington	•	•	•	•	•	•	•	•			•
Springfield	•	•			•						
Troy			•	•	•		•	•			
Tuscany			•	•	•						
Victorian	•				•						
LEVERSETS											
Alto					•		•	•			
Calypso	•	•			•		•	•	•		
Denver	•		•		•						
Florence	•	•			•						
Milano	•	•		•	•		•				
Mira					•		•	•			
Naples	•		•	•	•	•	•	•			
Newberry	•		•		•	•					
Olympic	•	•			•		•	•	•		
Onyx					•		•	•			
Savannah	•	•			•						
Tahoe					•		•	•			
Viano	•		•		•	•	•				
KNOBSETS											
Baron	•	•	•	•	•	•	•			•	
Belle	•	•								•	
Chester	•		•	•	•						
Kona					•		•	•			
Saturn	•	•	•		•	•		•		•	
DEADBOLTS											
FD2	•	•	•	•	•	•	•	•	•	•	
FD3	•	•	•	•	•	•	•	•		•	
FDK/FDS					•		•	•			
Kapture					•		•				
KPD/KPL					•		•				

* WARNING: Cancer and Reproductive Harm - www.P65warnings.ca.gov - See page 39 to learn more about California Proposition 65

COMMERCIAL LOCK FINISH CHART Finish Chart



US CODE	3	5	10B	11P	15	15A	19	26	26D	32D
внма	605	609	613		619	620	622	625	626	630
COMMERCIAL LOCKS										
Alameda			•		•				•	
Annapolis			•		•		•		•	
Avalon					•		•		•	
Cambridge	•	•	•		•		•		•	
Concord / Westfield			•		•		•		•	
Dallas			•		•				•	
Daytona / Fremont			•		•				•	
Davidson			•		•				•	
Hilo					•		•		•	
Kenton / Tacoma					•		•	•		
Koda					•		•		•	
Mesa					•		•		•	
Newport / Hampton			•		•					
Nova/Napa					•		•		•	
Pendleton			•		•				•	
Princeton	•	•	•		•		•		•	
Sierra	•	•								•
Sterling / Ontario					•		•	•		
Toledo / Mirage					•		•	•		
FDP Deadbolt			•		•		•		•	
FD7 Deadbolt	•	•	•		•		•		•	•
FD8 Deadbolt			•		•		•		•	•



* WARNING: Cancer and Reproductive Harm - www.P65warnings.ca.gov - See page 39 to learn more about California Proposition 65

BATHROOM ACCESSORIES FINISH CHART Finish Chart





Dark Bronze

US11P Venetian Bronze

US12P 713

US19 631 Matte Black



Chrome



605

Polished Brass



US15619 Satin Nickel

US CODE	26	3	15	12P	11P	19	15A
ВНМА	625	605	619	716		622	620
	Chrome	Polished Brass	Satin Nickel	Dark Bronze	Venetian Bronze	Matte Black	Antique Nickel
Solano / Vina	•		•			•	
Eureka / La Quinta	•	•	•				
Charleston	•		•		•	•	
Ventura	•	•	•	•	•	•	•
Carmel	•	•	•	•		•	
Seal Beach	•	•	•	•		•	
Estes	•		•	•		•	
Campbell	•	•					
Corona	•	•	•	•		•	
Edison	•						

CALIFORNIA PROPOSITION 65 OVERVIEW

What is Proposition 65?

Proposition 65 requires businesses to provide warnings to Californians about significant exposures to chemicals that cause cancer, birth defects or other reproductive harm. This enables Californians to make informed decisions about their exposures to these chemicals.

Proposition 65 requires California to publish a list of chemicals known to cause cancer, birth defects or other reproductive harm. This list, which must be updated at least once a year, has grown to include approximately 900 chemicals since it was first published in 1987.

What does the warning look like?

MARNING: Cancer and Reproductive Harm - www.P65warnings.ca.gov

What does a warning mean?

The product package associated with the warning could expose individuals to one or more of the chemicals on the list.

How do I learn more about Proposition 65?

Visit this website to learn more about Proposition 65. https://www.p65warnings.ca.gov/

Where do I find answers related to businesses? https://www.p65warnings.ca.gov/sites/default/files/art_6_business_ga.pdf



COMPREHENSIVE ARCHITECTURAL HARDWARE CONSULTING SERVICES

PAMEX has experienced architectural hardware experts on staff to provide the architectural and design community with comprehensive consulting services surrounding architectural hardware, doors and frames specifications.

We understand the importance of meeting time-sensitive deadlines and strict budget requirements. When you use Pamex's complimentary specification writing service, you will achieve both.

Pamex saves you time by operating your door hardware specifications on your behalf at no cost. We review the plans and help you spot and fix conflicts between the door schedule and floor plans.

Our goal is to help you by taking the stress and worry out of creating the hardware schedule during the design phase of your project by providing you with the following complimentary services:

- Developing detailed, architectural hardware specifications and schedules
- Meeting with your design professional and/or owner / architect to discuss project requirements and coordinate security and access control.
- Consulting on the applicable building codes to ensure fire, life-safety, and accessibility requirements are met
- · Assisting with the development of keying schedules
- Provide product catalog cuts, electrical elevations, and riser diagrams
- Review of substitution requests, product applications, and product questions
- · Review and comment on hardware submittals
- Conduct jobsite reviews, pre-installation meetings and post-installation inspections
- Conduct fire door inspections (FDAI-certified)

We believe that by offering you these complimentary, value-added services, along with our premium quality and cost-effective products, you'll see for yourself how Pamex really does give you more.

Specifications:

- Section 08 71 10 Door Hardware
- Section 08 74 00 Access Control Hardware
- Section 08 71 53 Security Door Hardware
- Section 10 28 00 Toilet, Bath, and Laundry
- Section 28 00 00 Electronic Safety and Security













ABOUT PAMEX

Established in 1985, Pamex is a leading manufacturer and distributor of builders' hardware. Quality products and outstanding customer service are the hallmarks of Pamex. Our major product lines include commercial and residential door locksets, door closers, exit devices, hinges, bath accessories, miscellaneous door hardware, and access control system.

We offer high quality and durable products at significant value to all our customers. Our two distribution centers in Chino, California and Concord, North Carolina inventory products in substantial volume to ensure that we can complete any multi-family, single-family, or commercial projects.

Our services include specification writing, submittal reviews, fire and accessibility code expertise, and keying schedule. We also provide in-house keying services, order entry, and shipping management. Our dedicated customer service team ensures that we provide the best service all along the way.

MISSION

To provide extraordinary service and supply quality products to meet customer needs and exceed their expectations To continuously improve upon our services and products by embracing innovation and new challenges

WHY PAMEX?

Here are seven main reasons to choose Pamex as your hardware solution:

1 SERVICE	Our unparalleled level of customer service ensures you our full support every step of the way.
2 CONVENIENCE	We are a one-stop shop for hardware products and services, including in-house rekeying and creation of keying schedules, specifications writing, codes and compliance consultation, and substitution request.
3 RESPONSIVENESS	We process and ship your orders smoothly and quickly.
4 KNOWLEDGE	We have a wealth of expertise on codes, products, and the industry.
5 QUALITY	Our high quality and durable products offer the best of security with warranty to back up our promise.
6 COST	We keep your project in budget with durable, cost-effective hardware solutions and easy upgrades.
7 INTEGRITY	We hold ourselves to the highest standard in every way.

Headquarters

Distribution Center

4680 Vinita Ct.8400 Westmoreland Dr. NWChino, CA 91710Concord, NC 28027

Phone

(909) 606-4168 (800) 621-6869 **Fax** (909) 606-4358 (800) 838-8307

Email + Website

sales@pamexinc.com pamexinc.com





Minority Business Enterprise Certified Company Certificate #4269